



RUBBER UNDERLAY

Thank you



MILLENNIUM INDUSTRIES

www.ustik.com.au/underlay

Australian enquires Phone 1800 255 943 Fax 1800 608 380

International enquiries Phone (+61) 3 5623 3391 Fax (+61) 3 5623 3397

> Millennium Industries 4 Wills St, Warragul Victoria, 3820, Australia

Ustik® Rubber Underlay is so easy to lay

STEP 1

Ensure the floor surface is sufficiently level and dry. Roll out Ustik® underlay with the plastic release film facing upwards, and ensure joins are butted together. When using Ustik[®] Rubber Underlay as a moisture barrier, cover any joins with the tape provided.



Lay the entire area and trim excess edges with a utility knife, leaving a 3mm gap around wall perimeters for expansion.




It is important when laying the ULay[™] Luxury Vinyl planks onto the Ustik® Underlay that you only peel back small sections of the release film, ensuring the underlay surface doesn't stick to your knees, tools, or other items. There is no need to wait for Ustik® underlay to relax. Simply peel back the release film and lay your desired flooring product.

For more detailed installation instructions please check the website www.ustik.com.au for further details

Material	Recycled Rubber Foam, Pu Foam and Rubber Granules
Binder	Pu Binder
Density	500 kg/m3
Impact Sound Improvement	(Lw)ISO 140-8:1998 At least 19dB (3mm) Tested on only 120mm concrete slab with no ceiling system

Ustik[®] Rubber Underlay has an endless range of applications





Offices






Apartments

1 Metre Width x 18 Metre Length

2 Density's. 3mm Low Density 19 dB and 2.5mm High Density 17 dB

Made from Recycled Rubber Foam, Pu Foam and **Rubber Granules**







Homes





Restaurants

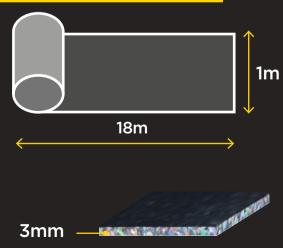
Shopping Centres

Say Hello To



RUBBER UNDERLAY

A convenient roll size to lay



Finally...

A smart innovative easy to install and cost effective solution to the traditional rubber underlay

What is **Ustik® Rubber Underlay?**

A unique one piece underlay construction offering acoustic, anti-vibration, insulation benefits, moisture barrier and a high grab selfstick adhesive glue suitable to lay on a range of flooring finishes.

Ustik[®] rubber underlay also acts as a (floating floor system), that doesn't require to be glued down.

The perfect choice as a base for ULay[™] Luxury Vinyl Planks



ULay[™] Sea Breeze

ULay[™] Driftwood

ULay[™] Walnut


ULay[™] Winter Oak

ULay[™] Golden Oak [™]


Simply peel back the release film and start laying straight on to the underlay.

Choose from a range of popular look alike timber finishes.

Also ideal for carpet tiles, ceramic tiles and a range of other flooring products.



A unique one piece construction that ticks all the boxes



Tough Protective Film.

The plastic tear resistant film makes it easy to peel away from the rubber making laving even easier

Innovative Adhesive Glue

The specially formulated high grab adhesive. No more messy glues or nails saving time and money

Waterproof Rubber construction

Unlike other manufacturers, the waterproof layer is embedded into the rubber construction to ensure the best protection against moisture both from the surface and floor

Long lasting Rubber Underlay

Ustik[®] underlay is long lasting and adds both comfort and acoustic benefits. Plus it comes in a 2.5Mm high density (17db) and 3.0Mm low density (19db) to suit varied applications let it be in the home or more heavy commercial traffic areas

Smart Moisture Barrier

The TPU moisture barrier helps a very common problem of rising damp from the floor base

Self-Adhesive High grab self-adhesive.

No more glues or nails.


Easy Installation

Simply peel and stick. So quick and easy.

TPU Waterproof Moisture barrier

A highly effective barrier for rising damp.

The unique benefits of Ustik[®] Rubber Underlay









Comfort Underfoot

Improved

Acoustic &

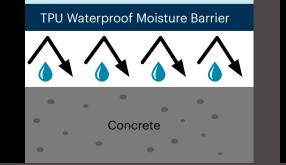
great insulation.

surrounds, and provides

The granulated recycled rubber construction provides a comfort base.









Save time and Money

Next to no trades or glues so will save you time and money.

